# .

## **T6101/T6102** series

Underfloor Heating Controllers Control of Underfloor Heating Loops

### APPLICATION

The underfloor heating sets are used to control underfloor heating loops with or without additional radiator.

The RTL-Set limits the return temperature of an underfloor heating loop in combined underfloor/radiator heating systems. The thermostat is set between 20 and 50 °C (68 and 122 °F) depending on the desired return temperature. It is available with visible or concealed thermostat. The RTL-Set with the concealed thermostat is set only once whereas the setting of the visible thermostat can easily be changed anytime.

The Room Control-Set controls the flow of the medium through the underfloor heating loop depending on the ambient room temperature.

As the return temperature is controlled, the system designer has to make sure that the supply temperature is suitable for the floor design of the underfloor heating system. A too high supply temperature may result in damage to the floor and to the floor construction.

#### FEATURES

- Easy readability of set temperature from every angle
- Equipped with easy to use range stoppers
- Valve inserts follow AT-Concept

#### SPECIFICATIONS

Medium:	Heating water, quality to VDI
	2035
all calcas	0.05
pH-value:	8 - 9.5
Set point range:	RTL-Set
	approx. 20 - 50 °C (68 - 122 °F)
	Room Control-Set
	approx. 6 - 28 °C (43 - 82 °F)
Max. operating pressure:	10 bar (145 psi)
Max. differential	1 bar (14.5 psi)
pressure:	·
k <sub>vs</sub> (cv)-values:	RTL-Set
	with visible thermostat - 1.0
	with concealed thermostat - 1.7
	Room Control-Set - 1.0
Spec. stroke:	0.22 mm/K





#### DESIGN

The sets constist of:

- Underwall case with lid
- Protective render lid for use during building phase
- Thera-RTL or Thera-3 thermostat
- Thermostatic valve PN10, DN15, double or horizontal angle body, with external threads to ISO 228 (Eurocone). Connections for copper, plastic or composite tube - see 'Accessories'
- Air vent

#### MATERIALS

- Handwheel and socket made of plastic, white to RAL9016
- Lid made of sheet steel, white to RAL9016
- Underwall box and render lid made of dark grey plastic
- Valve housing made of nickel-plated hot-forged brass
- Valve insert made of brass with EPDM O-rings and seat sealing
- Air vent made of brass

#### **FUNCTION**

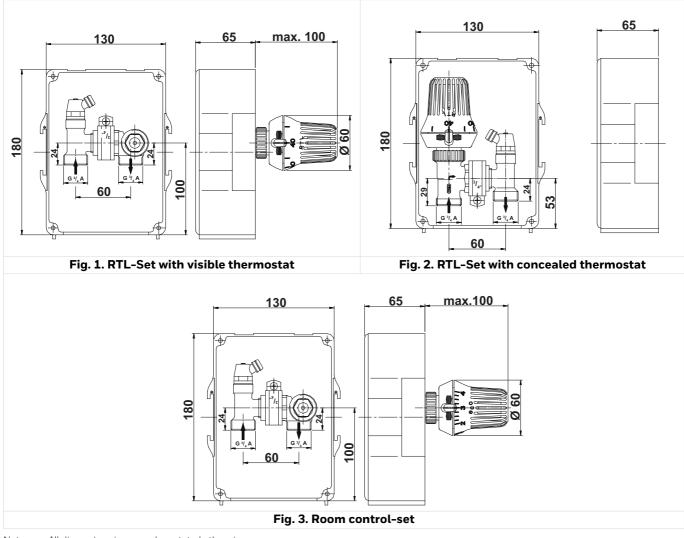
Return temperature limiter are installed in the return of a radiator or underfloor heating loop. When the return flow temperature rises the valve closes and the flow through the heating loop is throttled. When the return flow temperature decreases the valve opens and the flow increases.

The function of the Room Control-Set is identical except for the control mode. The thermostat senses the ambient room temperature and controls the flow of the medium through the heating loop accordingly.

#### **PLEASE NOTE:**

- To avoid stone deposit and corrosion the composition of the medium should conform with VDI-Guideline 2035
- Additives have to be suitable for EPDM sealings
- System has to be flushed thoroughly before initial operation with all valves fully open
- Any complaints or costs resulting from non-compliance with above rules will not be accepted by Honeywell Home
- Please contact us if you should have any special requirements or needs

#### DIMENSIONS AND ORDERING INFORMATION

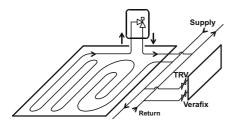


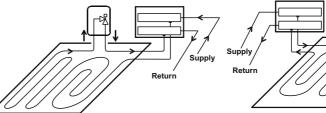
Note: All dimensions in mm unless stated otherwise.

#### Tab. 1 Available versions and OS-Nos (OS=Ordering

Specification)					
Туре	k <sub>vs</sub> ( <sub>cv</sub> )-value	OS-No.			
RTL-Set with visible thermostat	1.0	T6102RUB15			
RTL-Set with concealed thermostat	1.7	T6102AUB15			
Room Control-Set	1.0	T6101RUB15			

#### **INSTALLATION EXAMPLE**





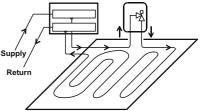


Fig. 4. RTL-Set

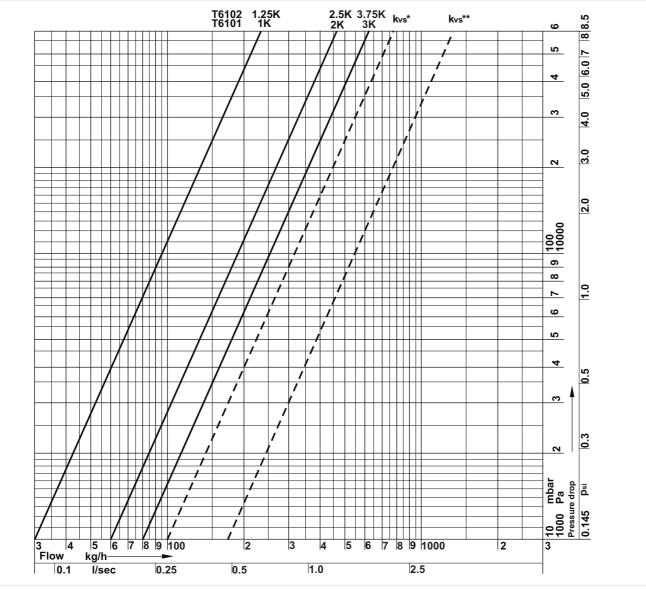
#### ACCESSORIES

Fig. 5. Room Control-Set (return)

Fig. 6. Room Control-Set (supply)

	Descriptio	n	Dimension	Part No.	
	VA7200	Compression fitting for copper and soft steel pipe			
		Consisting of compression nut, compression ring and support insert; for ports with			
	<sup>3</sup> / <sub>4</sub> " external thread; 2 pcs per pack				
		<sup>3</sup> / <sub>4</sub> " (DN20)	10 mm	VA7200A010	
			12 mm	VA7200A012	
			14 mm	VA7200A014	
			15 mm	VA7200A015	
			16 mm	VA7200A016	
			18 mm	VA7200A018	
	OT112M	Compression fitting for PE-X pipe			
		Consisting of compression nut, ring and support insert; for ports with <sup>3</sup> /4" external			
		thread; 2 pcs per pack			
		all sizes	14 x 2 mm	OT112M-3/4D	
			16 x 2 mm	OT112M-3/4F	
			16 x 2.2 mm	OT112M-3/ 4F2	
			17 x 2 mm	OT112M-3/4G	
			18 x 2 mm	OT112M-3/4H	
ОТ113М	OT113M	Design compression fitting for multiskin pipe	•		
		Consisting of compression nut, ring and support insert; for ports with $^{3}/_{4}$ " external			
	thread; 2 pcs per pack				
		all sizes	14 x 2 mm	OT113M-3/4D	
			16 x 2 mm	OT113M-3/4F	
			18 x 2 mm	OT113M-3/4H	

#### **FLOW DIAGRAM**



Tab. 2 Flow values

P-Band T6102	P-Band T6101	k <sub>vs</sub> ( <sub>cv</sub> )-value
1.25 K	1.0 K	0.3
2.5 K	2.0 K	0.6
3.75 K	3.0 K	0.8
open = k <sub>vs</sub>		1.0*
		1.7**

\* kvs-value of RTL-Set with visible thermostat Note:

\*\*kvs-value of RTL-Set with concealed thermostat (T6102 only)
For more information

homecomfort.resideo.com/europe



Ademco 1 GmbH Hardhofweg 40 74821 MOSBACH GERMANY Phone: +49 6261 810 Fax: +49 6261 81309

Manufactured for and on behalf of the Pittway Sàrl, La Pièce 4, 1180 Rolle, Switzerland by its Authorised Representative Ademco 1 GmbH EN0H-2011GE25 R0520

Subject to change

© 2020 Pittway Sàrl. All rights reserved. This document contains proprietary information of Pittway Sàrl and its affiliated companies and is protected by copyright and other international laws. Reproduction or improper use without specific written authorisation of Pittway Sàrl is strictly forbidden. The Honeywell Home trademark is used under license from Honeywell International Inc.

Honeywell Home